


A BRAND STYLE GUIDE APRIL 2017

CONTENTS



The Glen Innes Highlands story

Diverse stories told consistently 3
The five storylines that make
Glen Innes Highlands 4
Be part of the story 5

The Glen Innes Highlands logo

Design inspiration 6
Correct use of the logo 7
Clear space 8
Incorrect use 9

Other brand elements

The five Storylines	10
Sub brands	11
Colour palette	12
Typeface	13

Layout

Layout guidelines	14
Use of fonts	14
Colour palette	14
Images	15

Information

Contact details	10
Office hours	10

THE GLEN INNES HIGHLANDS STORY



Diverse stories told consistently

Everyone who lives and works in Glen Innes Highlands country has a unique story to tell.

Everyone who visits has a unique reason for coming.

Visitors might be drawn by our highland climate, our World Heritage National Parks, easy access to adventure, our indigenous heritage, beautifully preserved buildings or internationally renowned events.

They might also be drawn by less well known local attractions – vintage trucks, for example, or collectable books.

Everyone who visits us discovers unexpected experiences and leaves with magical memories.

No one story summarises Glen Innes Highlands. But all of these stories make Glen Innes Highlands unforgettable.

This brand style guide is designed to ensure that every one of our diverse stories builds a consistent image of Glen Innes Highlands.

THE GLEN INNES HIGHLANDS STORY

The five storylines that make Glen Innes Highlands

Many people come to Glen Innes to experience Celtic country. However, there are many other interests that attract visitors.

In recognition of the diverse stories that make up Glen Innes Highlands we have arranged them into five distinct categories or storylines.



Celtic Country

- ACF
- Standing Stones
 - ACMA
 - Genealogy
 - History



High Country

- 4 seasons Climate
 - National parks
 - Agriculture
- Cuisine Gardens



Adventure Country

- Mountain biking
- Motor biking
- Hiking Fishing
- Bird watching
- Fossicking Minerama



Heritage Country

- Architecture
- Museums Arts
- Towns/villages
 - History
- National parks

Ngoorabul Country

- History
- Gallery
- IPA (Willows)





THE GLEN INNES HIGHLANDS STORY



Be part of the story

The Glen Innes Highlands brand belongs to everyone who lives and works here.

We will be promoting every storyline (Celtic Country, High Country, Adventure Country, Heritage Country, Ngoorabul Country).

We encourage every local to tell their own stories and share our region's special stories with others.

We encourage business owners to use our Glen Innes Highlands logo on their websites and in their printed material.

This style guide is designed to help you understand where and how to use our logo, our typeface and our colour palette.













The design inspiration

The typeface for this design incorporates a subtle mixture of both modern and Celtic elements.

The logo incorporates hills that represent the undulating highland landscape.

The colour is deliberately muted to provide contrast with all the colourful images of Glen Innes Highlands.

Is it traditional? Yes. Is it modern? Yes.



Pantone® 7720 Pantone® 369

Correct use of the logo

The Glen Innes Highlands logo is the essence of the brand. It must always be used properly, if brand consistency is to be achieved. Everything within a layout that contains the logo should be considered in terms of the brand.



Following are some guidelines.

- The logo must always appear in its correct colour on a white background
- Never attempt to recreate the logo yourself. It uses a particular font which must only be used for this logo
- Don't place other elements too close to the logo (see clear space)
- Consider the effect that nearby elements will have with regard to their colour, typography and size.
 Do they enhance the brand, or detract from it?

Clear space

The clear space is defined as the area surrounding the logo where no other type or graphic element may intrude.

Here, the vertical and horizontal dimensions of the capital 'N' have been used to create an imaginary area, or 'clear space' around the logo. This area must always remain clear.





CLEAR SPACE

Incorrect use

Shown opposite are some typical misuses of the logo. Please dont.



 Don't attempt to re-create the logo yourself



• Don't place any graphic element within the clearspace.



 Don't reproduce the logo using any other colours, including black (other than in photocopying.



 Don't place the logo on any background other than white.



 Don't use the hills device as a standalone graphic.

Other versions

Shown opposite the mono and reverse versions of the logo. Use these only when the layout doesn't allow for the full colour version (page 6).





The Five Storylines

The five storylines discussed on page 4 have each has its own associated sub brand design. These use a complementary font and feature five separate colour palettes.

Shown opposite is the sub brand for Celtic Country, in a lock-up with the Glen Innes Highlands logo. The relative sizes and positions of the elements is fixed and should not be deviated from.

The top example shows a stacked lock-up for use in printing applications, etc. The bottom example shows the lock-up as it appears on a website.

Each sub brand has its own palette of three colours (see page 12).









Five Storylines: Sub brands

Each of the five storylines discussed on page 4 has its own associated sub brand design, as shown at right.

The green under the logo in the horizontal version is the same as the logo colour. The sub brand consists of three colours to be used in specific order (see page 12).

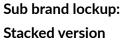
The same rules apply as with the main brand logo, ie.

- Don't attempt to recreate them (they use a different font)
- Don't use any colours other than those specified
- Don't place other elements too close to them.

Sub brand lockup: Horizonal version













HIGHCOUNTRY



HIGHCOUNTRY



ADVENTURECOUNTRY



ADVENTURECOUNTRY



HERITAGECOUNTRY



HERITAGECOUNTRY



NGOORABULCOUNTRY



NGOORABULCOUNTRY

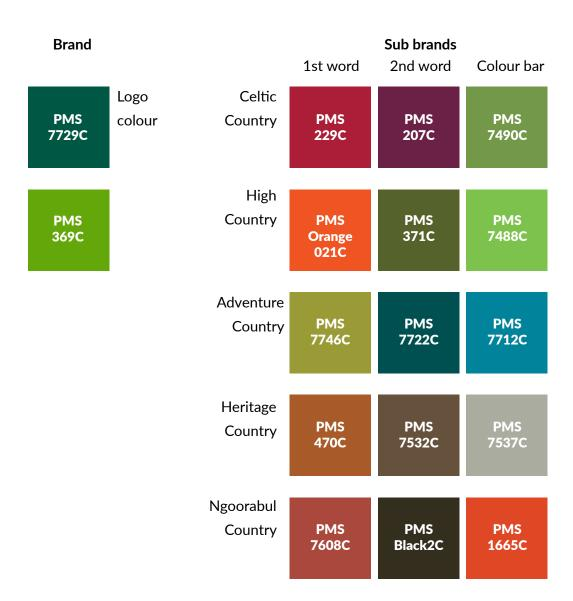
Colour palette

We have a colour palette for Glen Innes Highlands, which includes the colour palettes for each of our five storylines – the sub brands.

These colours have been derived from the colours of the area, plus heraldic tartan colours.

Shown opposite is the full colour palette for the brand and sub brands.

Each of the sub brands has its own set of colours. The colours in the first column are used for the first word (eg., 'HERITAGE', 'ADVENTURE', etc.), the colours in the second column for the second word ('COUNTRY'), and the colours in the third column for the associated colour bar.



Typeface

Today, corporate typefaces present a special kind of challenge if we want to maintain brand consistency.

We need a typeface which is available both as a desktop font for graphic applications, and also as a web font served by a reliable provider.

The typeface chosen for Glen Innes Highlands text is **Lato**, which is available from Google Fonts. It comes in nine weights and complements the logo and sub brands well. This style guide is set in Lato Regular and Lato Bold. Use **Lato** for all digital and print communications.

Go to: fonts.google.com/?query=lato

Lato Regular

ABCDEFGHIJKLM NOPQRSTUVWXYZ abcdefghijklmnopqrs tuvwxyz1234567890 Lato Italic

ABCDEFGHIJKLM NOPQRSTUVWXYZ abcdefghijklmnopqrs tuvwxyz1234567890

Lato Exra Bold

ABCDEFGHIJKLM NOPQRSTUVWXYZ abcdefghijklmnopqrs tuvwxyz1234567890 **Lato Extra Bold Italic**

ABCDEFGHIJKLM NOPQRSTUVWXYZ abcdefghijklmnopqrs tuvwxyz1234567890

LAYOUT

Layout guidelines

Every layout presents different challenges. However, here are some guidelines for creating layouts which enhance the Glen Innes Highlands brand.

Use of fonts within a typeface

Just because a typeface comes in nine weights, it doesn't mean we have to use them all. As a general rule, stick to two font weights – one for all headings and a different one for body copy. Allow italic for emphasis in the body copy. Avoid using bold within body copy.

This style guide only uses Lato Regular and Lato Bold.

Colour palette

The only colour which may be used as a percentage tint is the green of the logo (PMS 7729C). All the sub brand colours should preferably be used at 100% because they help to identify the sub brand.

LAYOUT

Images

You know the saying about a picture being worth a thousand words. There's nothing as powerful as a photo to stir emotions.

We're lucky that we have some enormously talented photographers living in Glen Innes Highlands country as well as visitors who have stunningly captured our unique landscape, our events, our people and towns.

The photos we use to tell our unque stories are of the highest quality. We'd love you to share your photos with us. Because photographic imagery is the heart and soul of the Glen Innes Highlands brand, there are very few restrictions on their use, except to say that they should be the best quality. A poorly framed or amateurish image will immediately detract from the brand.

The logo green (PMS 7729C may be used to create monochromatic or muted images which can then be contrasted with brightly coloured images. See the example on this page.



INFORMATION



Contact details

Glen Innes Severn Council

PO Box 61 Glen Innes NSW 2370 02 6730 2300

Visitor Information Centre

152 Church Street (New England Highway) Glen Innes NSW 2370 02 6730 2401 tourism@gleninneshighlands.com.au

Office hours

Council office
9-5 Monday - Friday
Vistor Information Centre
9-5 Monday to Friday